ITEM # MODEL # NAME # SIS

Coffee System Classic Traditional espresso machine, 1 group, 6.3 liter boiler



602636 (CLASSIC1RL)

Traditional Espresso Machine, 1 group, 6.3 Liter boiler, specific RL technology for high brewing temperaturesensitive coffees or blends, 4 programmable dosing keys, manual Steam & water, automatic cleaning cycle, Stainless steel body

Short Form Specification

14000	NI	_
1114111	IM	"

Traditional 1 group espresso machine with large steam boiler and heat exchanger featuring specific RL technology for high brewing temperature-sensitive coffees or blends. Elegant lines and reliable technologies appreciated by coffee professionals, the CLASSIC model is attractive by its quality/price ratio. Designed for rugged commercial application, the CLASSIC model is the perfect traditional espresso machine to ensure an excellent quality espresso result, consistency and high performance during rush period.

Main Features

AIA#

- The CLASSIC Elegant lines and reliable technologies appreciated by coffee professionals, the CLASSIC model is made more attractive by its quality/price ratio.
 The CLASSIC is the perfect traditional espresso machine to ensure an excellent quality espresso result, and consistency even during the busiest periods of the day.
- Heavy duty components and welded construction, a direct mounted boiler group head for thermal stability and reliable extraction, easy access to components for uncomplicated servicability, and unlimited steam.
- Maestro brew group: directly to boiler group heads are mounted for shot temperature stability.
- Large cup warming capacity: integrated cup warmer on the top of the machines.
- 4 programmable volume keys per group + Semiautomatic key for each group for manual control.
- Automatic cleaning program.

Construction

Built-in cup warmer.

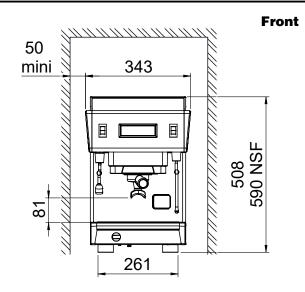
Optional Accessories

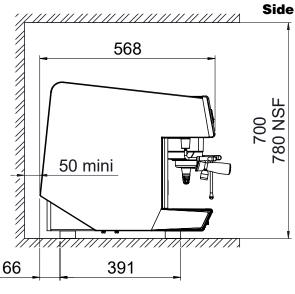
•	Filter holder for one cup	PNC 871002	
•	Filter holder for two cups	PNC 871003	
•	Filter holder for three cups	PNC 871004	
•	Knock box drawer for 2-group machines	PNC 871006	
•	Knock box drawer for 3-group machines	PNC 871007	
•	Filter for one cup, 12 gr	PNC 871017	
•	Filter for two cups, 18 gr	PNC 871018	
•	Stainless steel knock box drawer	PNC 871019	

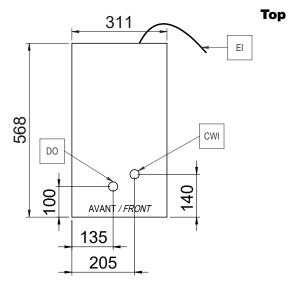
APPROVAL:



Coffee System Classic Traditional espresso machine, 1 group, 6.3 liter boiler









Supply voltage:

602636 (CLASSIC1RL) 230 V/1 ph/50 Hz

Electrical power max.: 2.9 kW

 ${\bf Current\ consumption:}$

Plug type:

Water:

Cold water temperature (min/

max):

5/60°C

Key Information:

External dimensions, Width: 343 mm
External dimensions, Depth: 568 mm
External dimensions, Height: 508 mm
Net weight: 41 kg
Shipping volume: 0.32 m³



Coffee System Classic Traditional espresso machine, 1 group, 6.3 liter boiler